# General Information on studying in Freiburg

Presented by

Claire Steffen (Global Tutor)

Albert-Ludwigs-Universität Freiburg



Welcome Day for international students at the University of Freiburg



- Semester dates and lecture-free days
- Course selection and registration
- Exam registration
- Transcript of Records
- Re-registration and exmatriculation



- Semester dates and lecture-free days
- Course selection and registration
- Exam registration
- Transcript of Records
- Re-registration and exmatriculation

### Semester dates



#### **Semester Beginning**

Monday, April 17th 2023

#### Please note:

For higher semesters and for Master students, there is an earlier start for some subjects and courses



#### **Semester End**

Saturday, July 22nd 2023

### Lecture free days



#### Lecture-free on:

May Day May 1st 2023

Ascencion Day May 18th 2023

Pentecoast break May 29th 2023 – June 3rd 2023

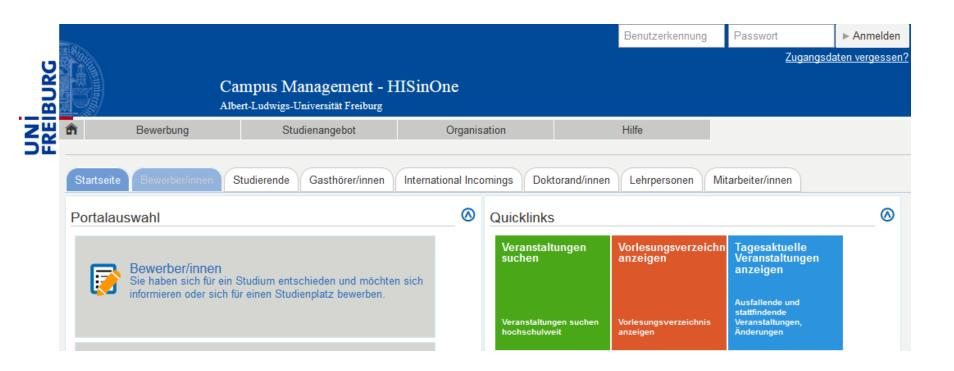


- Semester dates and lecture-free days
- Course selection and registration
- Exam registration
- Transcript of Records
- Re-registration and exmatriculation

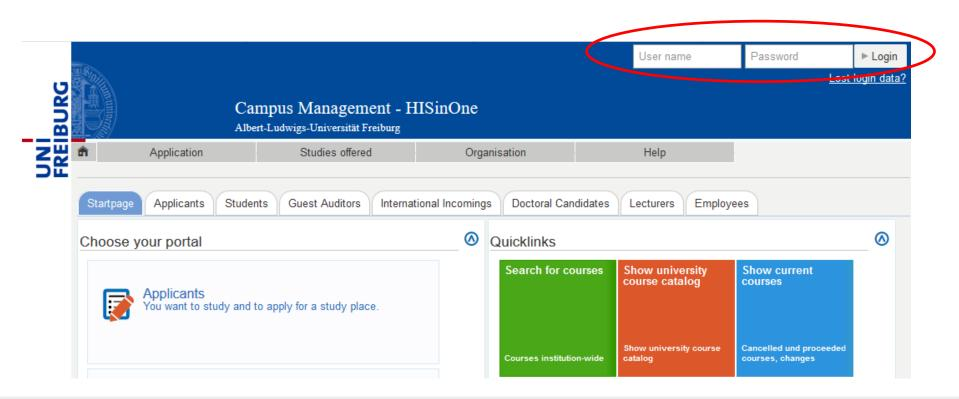
### UNI FREIBURG

Courses can be searched and registered in **Campus Management HISinOne** 

https://campus.uni-freiburg.de

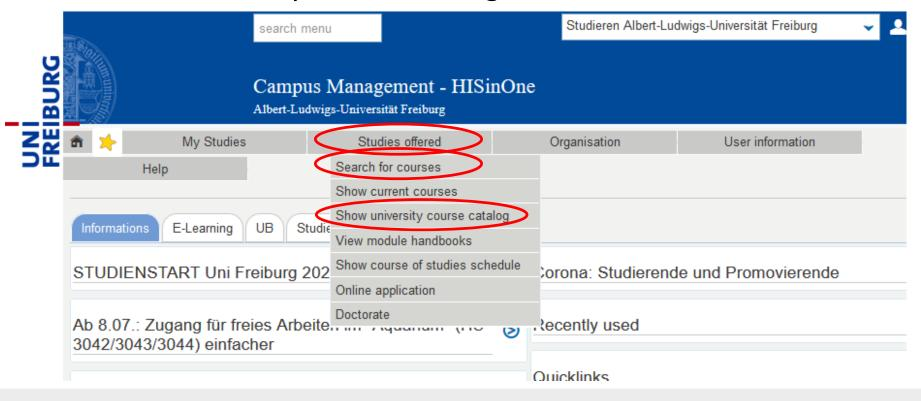


Login with userID (ab123), which was sent by the university's IT services after enrollment



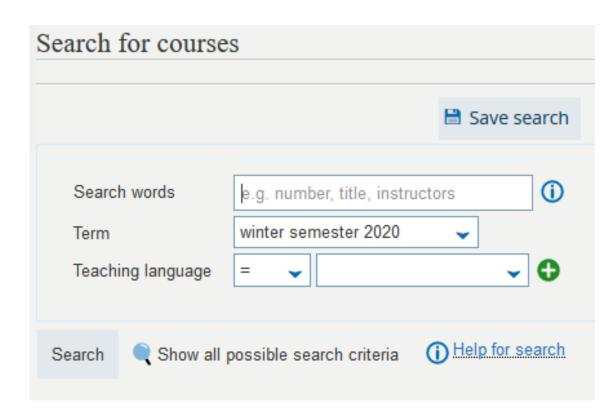
#### There are two possibilities to search for courses:

- 1. Search for courses
- Show university course catalog



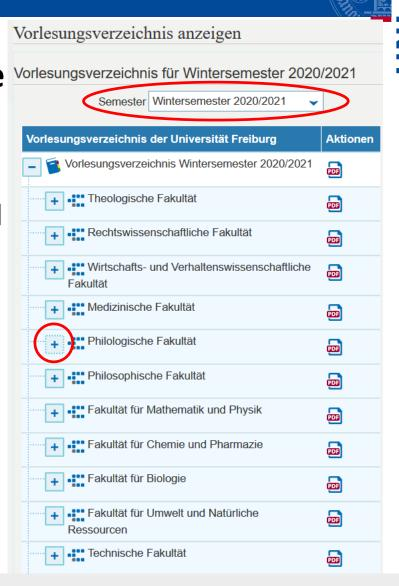
#### 1. Search for courses

- Enter search term
- Select semester
- Select teaching language



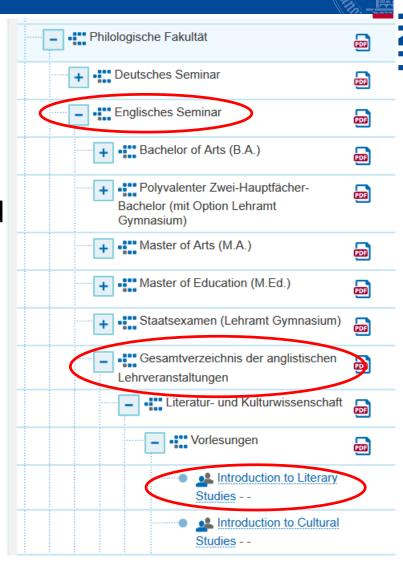
# 2. Show university course catalog

- Select semester
- Click on "+" to open selected level
- Select faculty



# 2. Show University catalog

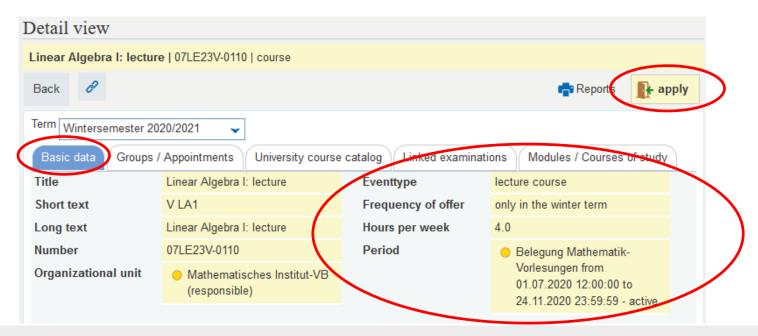
- Select semester
- Click on "+" to open selected level
- Select faculty
- Select institute/department
- Select degree program or complete course catalog of department ("Gesamtverzeichnis")
- Click on course



#### **Course details**

#### Tab Basic data:

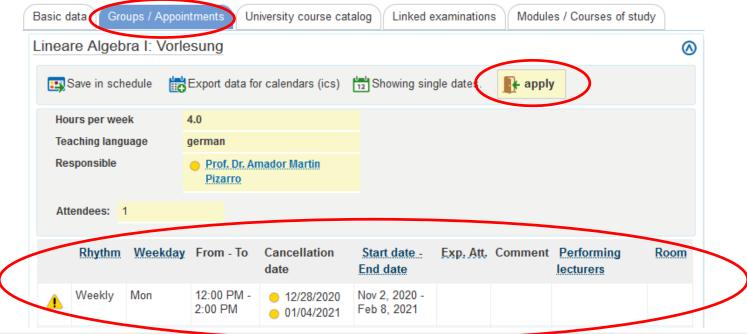
- Information on hours per week, ECTS, etc.
- Period in which a registration is possible
- Contents, requirements and teaching methods of the course



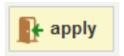
#### **Course details**

#### **Tab Groups / Appointments:**

- Information on weekday, time and room (click on the room to find directions)
- Sometimes there are different groups you can choose



Click on the door icon to apply for the course

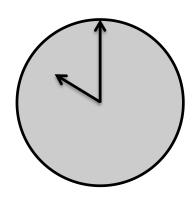


- There are different enrollment processes
  - Enrollment with instant admission
  - Enrollment with group preferences
  - Enrollment with course preferences

→ Find more information on that in the HISinOne-Wiki

#### Course start and end



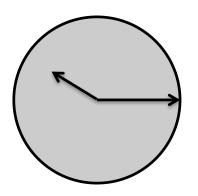




10:00 - 12:00 Uhr s.t.

=

10:00 - 12:00 Uhr



10:00 – 12:00 Uhr **c.t.** 

=

10:15 - 11:45 Uhr



- Semester dates and lecture-free days
- Course selection and registration
- Exam registration
- Transcript of Records
- Re-registration and exmatriculation

### Prüfungsanmeldung - Exam registration



#### There are two types of exams

### Prüfungsleistungen (PL) = examination $\frac{4}{7}$



The score is *relevant* for the final score of the degree.

The exam must be registered.

### Studienleistung (SL) = non-graded work



The score is not relevant for the final score of the degree.

The non-graded work must be registered as well.

For more details, please ask the academic advisors of the specific field of studies!



A course registration is not at the same time an exam registration.

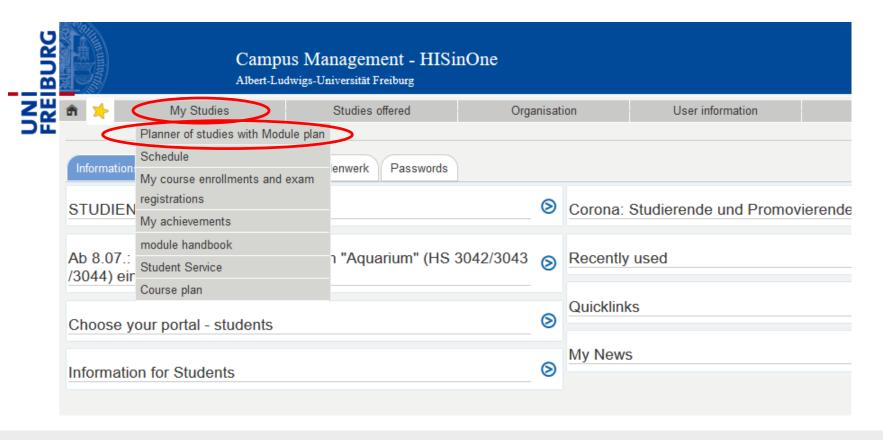
# Exams and non-graded works must be registered separately!

- When do I have to register for the exams?
  in the 2<sup>nd</sup> 4<sup>th</sup> week of the semester, depending on the faculty
- Where do I register for the exams?
   on <u>HISinOne</u> (or in exceptional cases directly with the lecturer)

### Prüfungsanmeldung - Exam registration

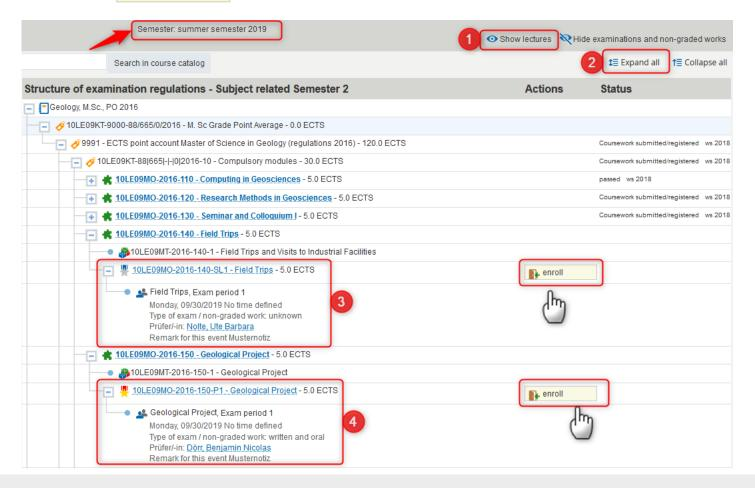


Click on "My Studies", then on "Planner of studies with Module plan"



A STATE OF THE STA

- Search for your examination or non-graded work





- Semester dates and lecture-free days
- Course selection and registration
- Exam registration
- Transcript of Records
- Re-registration and exmatriculation

### Transcript of Records



#### What is a transcript?

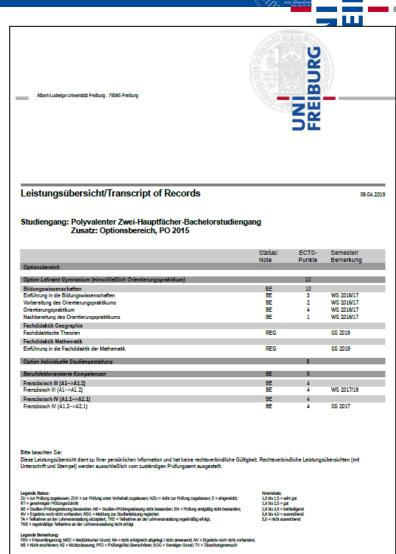
**Transcript** 

=

a summary of your achievements

### How and where do I get my Transcript?

- on HISinOne (preferred!)
- collect "Scheine"
- 3. a combination of both



### Transcript of Records



### 1. On HISinOne (<a href="https://campus.uni-freiburg.de">https://campus.uni-freiburg.de</a>)

- Click on, My Studies", then , My achievements"
- At the bottom of the page click on "Leistungsübersicht"
- Print the document
- Get a signature from you program coordinator

ERASMUS → International Office / Erasmus Office

Freiburg Global Exchange → International Office

IES, CYF, AYF, Colgate, Umass → program coordinator

Without signature and stamp it is not valid!

### Transcript of Records




#### 2. Collect "Scheine"



Certificate of a course accomplished by the student

- Only for exchange students (not for erasmus) or free movers
- Issued by the lecturer
- Has to be clarified with the lecturer in the first lesson of the course



### Leistungsnachweis - Transcript of Records



# BURG

#### 2. Collect "Scheine"

- Collect all your "Scheine"
- Then fill out the <u>transcript form</u>
   from the homepage of the
   International Office on the computer
- Print the completed form
- Before you leave, please go to your International Office with the form and all "Scheine" to have the transcript officially certified
- SCHEINE NOT FOR ERASMUS
   STUDENTS everything through
   HISinOne





- Semester dates and lecture-free days
- Course selection and registration
- Exam registration
- Transcript of Records
- Re-registration and exmatriculation



## Do you want to study at the University of Freiburg for several semesters?



#### **Re-registration**

Otherwise: Reregister on HISinOne

- Pay semester fee
- Period: 01.06.2023 15.08.2023 (for Winter term)
- ERASMUS-students need to be renominated

#### **Exmatriculation**

- Fill in the application for exmatriculation
- Submit or send the application to "Studierendensekretariat" in Student Service Center
- Leave your UniCard there

### **Any Questions?**



If you have any further questions that have not been answered here, please do not hesitate to contact us at the International Office:

Global Exchange Students: global-tutor@io.uni-freiburg.de

Erasmus Students: <a href="mailto:erasmus@zv.uni-freiburg.de">erasmus@zv.uni-freiburg.de</a>

